COMMERCIAL GRADE

Hydraulic Gate Closers & Hinges



SURE Close®

 \mathbb{D}°

For steel & aluminium gates

www.ddtechglobal.com/sureclose

Precision engineered and superbly finished...

All-in-one:

SureClose[®] devices are either a Hinge or a Hinge Closer, in one small, powerful package!

Mounting Brackets:


A variety of gate brackets allow for

virtually all square-post applications:

- Aluminium Screw-On
- Steel Weld-On
- Flush Mount
- Centre Mount

Multiple adjustment options:

- Variable Speed
- Final snap-close action



Dual thrust bearings: Superbly engineered for high load. Tested to over 680kg.

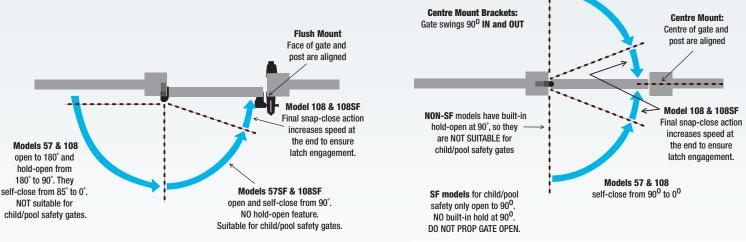
Powerful, hidden hydraulics that don't leak!: Hydraulics are concealed within the post, providing a controlled close and a tamper-resistant, compact design

Ideal solution for:

- Commercial/Industrial gates
- High-end residential gates
- Security gates
- Government institutions
- Airports
- Units & Apartments

- Childcare Centres
- Access Control gates
- Schools & Playgrounds
- Theme parks
- Hotel/Motel properties
- Sporting arenas


Understanding Gate Sweep variations...



Gate Hinges & Closers

SureClose® Gate Closers and Hinges are designed to replace conventional commercial gate hinges and closers. These strong and sturdy hinges provide greater strength than traditional commercial industrial hinges. In some models the superb engineering and patented design conceal the hydraulics within the fence post. There is no compromise of quality with SureClose® gate closers and hinges.

- Dual thrust bearings for high loads
- Small footprint (hydraulics concealed inside fence post)
- Heavy duty, 50-micron anodised aluminium
- Adjustable self-closing speed (some models)
- Models '108' have final snap-close action
- Tested up to 680kg point load capacity & 500,000 cycles
- 2-year warranty (limited)



Models for:

- Self closing
- Non self-closing
- Flush Mount & Centre Mount
- With final snap-close action
- With hold-open function
- 90° and 180° opening

D[®] SURE**Close[®]** SCREW-ON - Aluminium & Steel Gates

Centre Mount



SureClose SM S Code: 75001113 NON-SELF-CLOSING · Gate sweep: 90° in and out

Flush Mount



SureClose SM AT90 S Code: 75001213 NON-SELF-CLOSING Gate sweep: 180° one way

Model

SM S

57 S

57SF S

108 S

108SF S



SureClose 57 S Code: 75057113m SELF-CLOSING FROM 85 • Holds gate open at 90° (not suitable for pool/safety gates) Gate sweep: 90° in and out

· Adjustment tool included



SELF-CLOSING FROM 90° No hold-open feature (suitable for pool/safety gates) Gate sweep: 90° in and out

· Adjustment tool included



SureClose 108 S Code: 75108113m SELF-CLOSING FROM 85° With final snap-close action \bullet Gate sweep: 90° in and out Holds gate open at 90 (not suitable for pool/safety gates)

Adjustment tool included

SureClose 108SF S Code: 75108123m SELF-CLOSING FROM 90° · With final snap-close action Gate sweep: 90° in and out

- No hold-open feature
- (suitable for pool/safety gates) · Adjustment tool included



SureClose 57 AT90 S Code: 75057213m SELF-CLOSING FROM 85° Gate sweep: 180° one way

• Holds gate open at 90°-180° (not suitable for pool/safety gates)

- · Adjustment tool included
- SureClose 57SF AT90 S Code: 75057223m **SELF-CLOSING FROM 90°** Gate sweep: 90° one way • No hold-open feature
- (suitable for pool/safety gates) Adjustment tool included





Code: 7513



Code: 75108213

· With final snap-close action

Gate sweep: 180°one way

Holds gate open at 90°-180°

Code: 7514

· Adjustment tool included

SureClose 108 AT90 S SureClose 108SF AT90 S Code: 75108223n SELE-CLOSING FROM 85°

- **SELF-CLOSING FROM 90°** With final snap-close action
- Gate sweep: 90° one way
- No hold-open feature
- (not suitable for pool/safety gates) (suitable for pool/safety gates) · Adjustment tool included

Code: 7515

Centre Mount



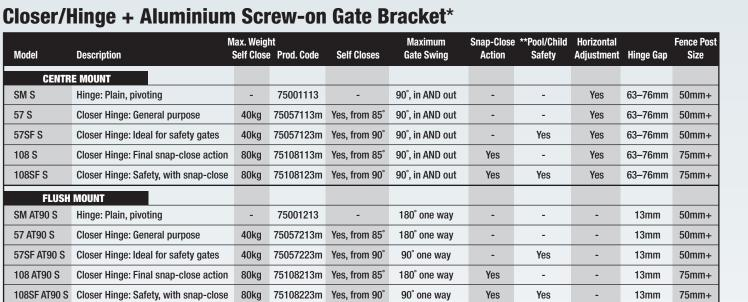
Flush Mount







Centre Mount



Post Mounting Brackets sold separately*

Prod. Code	Mounting Style	Description	Suggested Fasteners	Horizontal Adjustment	Fence Post Size
7511	Centre Mount	Aluminium Screw-on	#18 c.s.	Yes, threaded	50mm+
7512	Centre Mount	Aluminium Screw-on	#14 c.s.	Yes, threaded	50mm+
7513	Centre Mount	Aluminium Screw-on	#14 c.s.	Yes, threaded	75mm+
7514	Centre Mount	Aluminium Screw-on (single)***	#14 c.s.	Yes, rotate hinge	50mm+
7515	Flush Mount	Aluminium Screw-on	#18 c.s.	No	50mm+

NOTE: Screw-on aluminium brackets may be powdercoated or painted. Protect threads and moving parts when applying finish.

* All closers/hinges come with a gate-mounting bracket included, but post-mounting brackets are sold separately. ** Yes = Gates will not hold open at 90°, so therefore are suitable for safety gates. Do NOT use a hinge with 90° hold-open feature on pool/child safety gates.

*** Post mounting bracket 7514 allows for single-hinge applications such as turnstiles. Includes fixing clamp to prevent slippage. For additional products, detailed instructions and specifications, visit www.ddtechglobal.com/sureclose

HANDY HINT: Mix & Match Closers/Hinges

It is possible to mix and match SureClose hinges and closers. For example, it is possible to combine a plain, pivoting SM model with either a 57 or a 108 self-closing model to attain self closure. The following table shows how hinge models can be paired to obtain different types of gate closure (based on max gate size 1800H x 1000mmW):

	Max. Self-Closing
Models	Gate Weight
57 + SM	40kg
57 + 57	80kg
108 + SM	80kg
108 + 108 (welded only)	120kg
SM + SM (no self-close)	680kg (point load)

Code: 7511



D[®] SURE**Close[®]** WELD-ON - Steel Gates

Centre Mount



SureClose SM W Code: 75001114 NON-SELE-CLOSING • Gate sweep: 90° in and out

Flush Mount



SureClose SM AT90 W Code: 75108114 NON-SELF-CLOSING · Gate sweep: 180° one way



SureClose 57 W Code: 75057114m SELF-CLOSING FROM 85° • Holds gate open at 90° (not suitable for pool/safety gates)

 Gate sweep: 90° in and out Adjustment tool included

SureClose 57 AT90 W

SELF-CLOSING FROM 85°

· Gate sweep: 180° one way

Adjustment tool included

• Holds gate open at 90°-180°

(not suitable for pool/safety gates)

Code: 75057214m

SureClose 57SF W Code: 75057124m SELE-CLOSING FROM 90°

- No hold-open feature (suitable for pool/safety gates) Gate sweep: 90° in and out
- Adjustment tool included

SureClose 57SF AT90 W

Code: 75057224m

SELF-CLOSING FROM 90°

Gate sweep: 90° one way

(suitable for pool/safety gates) • Adjustment tool included

• No hold-open feature

Code: 7526



SureClose 108SF W Code: 75108124m **SELF-CLOSING FROM 90°**

- · With final snap-close action • Holds gate open at 90° (not suitable for pool/safety gates) • Gate sweep: 90° in and out
 - No hold-open feature
 - (suitable for pool/safety gates) · Adjustment tool included



Code: 75108114m

SELF-CLOSING FROM 85°

Adjustment tool included

· With final snap-close action • Gate sweep: 90° in and out

> SureClose 108 AT90 W Code: 75108214m SELF-CLOSING FROM 85° · With final snap-close action • Gate sweep: 180°one way • Holds gate open at 90°-180° (not suitable for pool/safety gates) Adjustment tool included

SureClose 108SF AT90 W Code: 75108224m **SELF-CLOSING FROM 90°** · With final snap-close action Gate sweep: 90° one way

 No hold-open feature (suitable for pool/safety gates) Adjustment tool included

Weld-on Post Brackets



Code: 7525

Centre Mount

Closer/Hinge + Steel Weld-on Gate Bracket*

Model	Description	Max. Weigh Self Close	t Prod. Code	Self Closes	Maximum Gate Swing	Snap-Close Action	**Pool/Child Safety	Horizontal Adjustment	Hinge Gap	Fence Post Size
CENTR	E MOUNT									
SM W	Hinge: Plain, pivoting	-	75001114	-	90°, in AND out	-	-	Yes	63–76mm	50mm+
57 W	Closer Hinge: General purpose	40kg	75057114m	Yes, from 85°	90°, in AND out	-	-	Yes	63–76mm	50mm+
57SF W	Closer Hinge: Ideal for safety gates	40kg	75057124m	Yes, from 90°	90°, in AND out	-	Yes	Yes	63–76mm	50mm+
108 W	Closer Hinge: Final snap-close action	80kg	75108114m	Yes, from 85°	90°, in AND out	Yes	-	Yes	63–76mm	75mm+
108SF W	Closer Hinge: Safety, with snap-close	80kg	75108124m	Yes, from 90°	90°, in AND out	Yes	Yes	Yes	63–76mm	75mm+
FLUSH	MOUNT									
SM AT90 W	Hinge: Plain, pivoting	-	75001214	-	180° one way	-	-	-	13mm	50mm+
57 AT90 W	Closer Hinge: General purpose	40kg	75057214m	Yes, from 85°	180° one way	-	-	-	13mm	50mm+
57SF AT90 W	Closer Hinge: Ideal for safety gates	40kg	75057224m	Yes, from 90°	90° one way	-	Yes	-	13mm	50mm+
108 AT90 W	Closer Hinge: Final snap-close action	80kg	75108214m	Yes, from 85°	180° one way	Yes	-	-	13mm	75mm+
108SF AT90 W	Closer Hinge: Safety, with snap-close	80kg	75108224m	Yes, from 90°	90° one way	Yes	Yes	-	13mm	75mm+

Post Mounting Brackets sold separately*

Prod. Code	Mounting Style	Description	Horizontal Adjustment	Fence Post Size
7525	Flush Mount	Steel Weld-on	Yes, threaded	50mm+
7526	Centre Mount	Steel Weld-on	Yes, threaded	50mm+

NOTE: Screw-on aluminium brackets may be powdercoated or painted. Protect threads and moving parts when applying finish.

* All closers/hinges come with a gate-mounting bracket included, but post-mounting brackets are sold separately. ** Yes = Gates will not hold open at 90°, so therefore are suitable for safety gates. Do NOT use a hinge with 90° hold-open feature on pool/child safety gates.

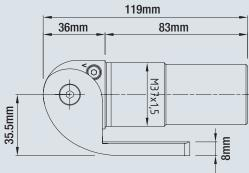
HANDY HINT: Safety Gate Closer Hinges

Brass end-caps indicate a self-closing hinge, but not all self-closing models are suitable for safety gates. A 5th dimple (see below) on some end-caps signifies an "SF" model, or Safety Gate model, meaning it IS suitable for use on child and pool safety gates.

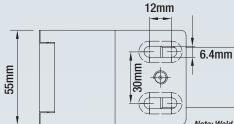


Dimensions

SureClose® 108 Flush Mount (screw-on)



Flush Mount models require 40mm hole through fence post.



Note: Weld-on models have the same dimensions, but do not have screw-fixing slots/holes.

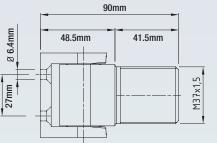
38mm

 \oplus

 \oplus

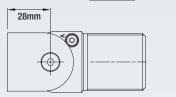
55mm

(1)



SureClose® 57 Centre Mount (screw-on)

Centre Mount models require 48mm hole through fence post.



Flush-mounted model in 90° open position





